



Catalog 4280 - MiniButtweld™ June 2000



Introduction

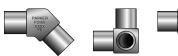
Parker UHP products are designed as leak-free components for applications where ultra-high pure applications are required. MiniButtweld™ fittings provide compact ultra-high pure designs for use with orbital weld equipment. Their unique machining and surface enhancement prevent outgassing and inhibit corrosion.

Index

Reducer.....Page 3



ElbowPages 3-4



Tee Page 5



Cross Page 6



Standard Features

- 316L VIM/VAR Material
- Permanently Heat Code marked; traceable to original mill certificate of test.
- Electropolished components permanently marked with designator on cube (PE).
- Critical surfaces are 100% visually inspected using magnification and lighting.
- Material composition printed on bag.





Materials

 316L VIM/VAR Material complies with ASTM A276 and ASME SA479. Recommended tubing specifications include ASME SA213, ASTM A213, ASTM A249, ASTM A269, MIL T8504, and MIL T8506.

UHP Products Division

© Copyright 2000, Parker Hannifin Corporation. All Rights Reserved.

Specifications

 Pressure Ratings will be governed by the tubing selected for a particular application. Working Pressures are calculated below for tubing using maximum allowable stress levels in accordance with ASME/ANSI B31.3, at ambient temperature.

Tube	Pres Rat		Normal Wall
O.D.	psig	bar	Thickness
1/8 in.	8500	580	.028 in.
1/4 in.	5100	350	.035 in.
3/8 in.	3300	220	.035 in.
1/2 in.	3500	240	.049 in.
6mm	6600	460	1mm

- Dimensions are for reference only and are subject to change.
- Internal Surface Finishes: Standard finish
 MiniButtweld™ fittings have an internal Surface
 Roughness of 15 µinch Ra. Electropolished (PE)
 MiniButtweld fittings have an internal Surface
 Roughness of 5uinch Ra.
- Cleaning and Packaging: Ultra-High Purity 'OMEGA' cleaning and packaging in a Class 100 Clean Room environment validated per Federal Standard 209E, is standard for all electropolished components.

Offer of Sale

The items described in this document are hereby offered for sale by Parker Hannifin Corporation, its subsidiaries or its authorized distributors. This offer and its acceptance are governed by the provisions stated in the VacuSeal™ Catalog 4245.

⚠ WARNING

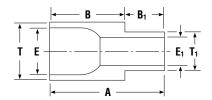
FAILURE, IMPROPER SELECTION OR IMPROPER USE OF THE PRODUCTS AND/OR SYSTEMS DESCRIBED HEREIN OR RELATED ITEMS CAN CAUSE DEATH, PERSONAL INJURY AND PROPERTY DAMAGE.

This document and other information from Parker Hannifin Corporation, its subsidiaries and authorized distributors provide product and/or system options for further investigation by users having technical expertise. It is important that you analyze all aspects of your application and review the information concerning the product or system in the current product catalog. Due to the variety of operating conditions and applications for these products or systems, the user, through its own analysis and testing, is solely responsible for making the final selection of the products and systems and assuring that all performance, safety and warning requirements of the application are met.

The products described herein, including without limitation, product features, specifications, designs, availability and pricing, are subject to change by Parker Hannifin Corporation and its subsidiaries at any time without notice.



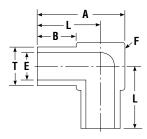




Reducing Union

T Tube	T1 Tube	Ordering	ı	4	В	;	B	1		E		:1
O.D.		Number	in.	mm	in.	mm	in.	mm	in.	mm	in.	mm
fractional												
1/4	1/8	4-2 MHM-SSV .035 .028	0.75	19.1	0.50	12.7	0.25	6.4	0.18	4.6	0.07	1.8
3/8	1/4	6-4 MHM-SSV .035	0.75	19.1	0.50	12.7	0.25	6.4	0.31	7.9	0.18	4.6
1/2	1/4	8-4 MHM-SSV .049 .035	0.75	19.1	0.50	12.7	0.25	6.4	0.40	10.2	0.18	4.6
1/2	3/8	8-6 MHM-SSV .049 .035	0.75	19.1	0.50	12.7	0.25	6.4	0.40	10.2	0.31	7.9

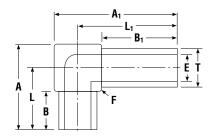




90° Union Elbow

T Tube	Ordering	ļ	4	E	3	E		F Body	l	L
O.D.	Number	in.	mm	in.	mm	in.	mm	Cube	in.	mm
fract	tional									
1/8	2-2 MEM-SSV .028	0.56	14.2	0.25	6.4	0.07	1.8	5/16	0.41	10.4
1/4	4-4 MEM-SSV .035	0.56	14.2	0.25	6.4	0.18	4.6	5/16	0.41	10.4
3/8	6-6 MEM-SSV .035	0.69	17.5	0.25	6.4	0.31	7.9	7/16	0.47	11.9
1/2	8-8 MEM-SSV .049	0.81	20.6	0.25	6.4	0.40	10.2	9/16	0.53	13.5
6 mm	6M-6M MEM-SSV	0.56	14.2	0.25	6.4	0.16	4.1	5/16	0.41	10.4

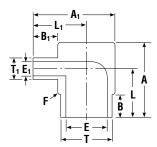




Extended Leg 90° Union Elbow

T Tube	Ordering		Α		1	E			31	E		F Body		<u>L</u>	_	.1
O.D. fract	Number	ın.	mm	ın.	mm	ın.	mm	ın.	mm	ın.	mm	Cube	ın.	mm	ın.	mm
1/4	4-4 MEM1-SSV .035	0.56	14.2	0.76	19.3	0.25	6.4	.45	0.5	0.18	4.6	5/16	0.41	10.41	0.61	15.5
1/4	4-4 MEM2-SSV .035		14.2		20.6	0.25	_	.50		0.18	4.6	5/16	_	_		
1/4	4-4 M1EM1-SSV .035	0.76	19.3	0.76	19.3	0.45	11.4	.45	0.5	0.18	4.6	5/16	0.61	15.49	0.61	15.5
1/4	4-4 M2EM2-SSV .035	0.81	20.6	0.81	20.6	0.50	12.7	.50	0.5	0.18	4.6	5/16	0.66	16.76	0.66	16.8

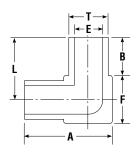




Reducing Elbow

T Tub	T T1 be Tube Ordering		ı	Α.	A	1	E	3	В	1	E		E	1	F Body		7	L	1
	O.D.	_	in.	mm	in.	mm	in.	mm	in.	mm	in.	mm	in.	mm	Cube	in.	mm	in.	mm
fra	ctiona	al																	
3/8	1/4	6-4 MEM-SSV .035	0.69	17.5	0.69	17.5	0.25	6.4	0.25	6.4	0.31	7.9	0.18	4.6	7/16	0.47	11.9	0.47	11.9
1/2	1/4	8-4 MEM-SSV .049 .035	0.81	20.6	0.81	20.6	0.25	6.4	0.25	6.4	0.40	10.2	0.18	4.6	9/16	0.53	13.5	0.53	13.5
1/2	3/8	8-6 MEM-SSV .049 .035	0.81	20.6	0.81	20.6	0.25	6.4	0.25	6.4	0.40	10.2	0.31	7.9	9/16	0.53	13.5	0.53	13.5

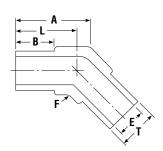




Tribow

T Tube	Ordering	ļ	١	В		E		F Body		
O.D.			mm	in.	mm	in.	mm	Cube	in.	mm
fract	tional									
1/4	4-4-4 MOJM-SSV .035	0.56	14.2	0.25	6.4	0.18	4.6	5/16	0.41	10.4
3/8	6-6-6 MOJM-SSV .035	0.69	17.5	0.25	6.4	0.31	7.9	7/16	0.47	11.9
1/2	8-8-8 MOJM-SSV .049	0.81	20.6	0.25	6.4	0.40	10.2	9/16	0.53	13.5

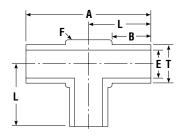




45° Union Elbow

									_	
T Tube	ube Ordering		١	Е	:	E		F Body	ļ	L
O.D.	Number	in.	mm	in.	mm	in.	mm	Cube	in.	mm
fract	tional									
1/4	4-4 MVM-SSV .035	0.47	11.9	0.25	6.4	0.18	4.6	5/16	0.41	10.4
3/8	6-6 MVM-SSV .035	0.56	14.2	0.25	6.4	0.31	7.9	7/16	0.47	11.9
1/2	8-8 MVM-SSV .049	0.64	16.3	0.25	6.4	0.40	10.2	9/16	0.53	13.5

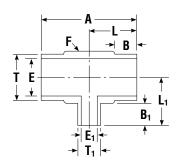




Union Tee

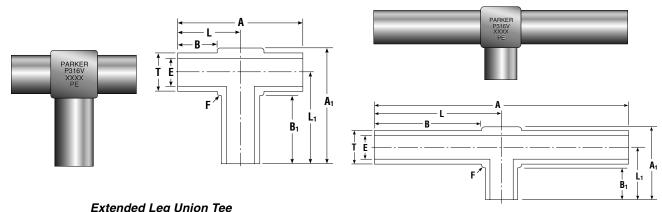
T Tube	Ordering	ļ	١	E	3	E		F Body		٦
O.D.	Number	in.	mm	in.	mm	in.	mm	Cube	in.	mm
fract	rional									
1/8	2-2-2 MJM-SSV .028	0.82	20.8	0.25	6.4	0.07	1.8	5/16	0.41	10.4
1/4	4-4-4 MJM-SSV .035	0.82	20.8	0.25	6.4	0.18	4.6	5/16	0.41	10.4
3/8	6-6-6 MJM-SSV .035	0.94	23.9	0.25	6.4	0.31	7.9	7/16	0.47	11.9
1/2	8-8-8 MJM-SSV .049	1.06	26.9	0.25	6.4	0.40	10.2	9/16	0.53	13.5
6 mm	6M-6M-6M MJM-SSV	0.82	20.8	0.25	6.4	0.16	4.1	5/16	0.41	10.4





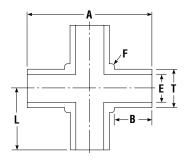
Reducing Tee

T Tube			ı	4	E	3	В	1	ı	E	E	1	F Body	l		L	1
O.D.	O.D.	Number	in.	mm	in.	mm	in.	mm	in.	mm	in.	mm	Cube	in.	mm	in.	mm
fracti	onal																
3/8	1/4	6-6-4 MJM-SSV .035	0.94	23.9	0.25	6.4	0.25	6.4	0.31	7.9	0.18	4.6	7/16	0.47	11.9	0.47	11.9
1/2	1/4	8-8-4 MJM-SSV049049035	1.06	26.9	0.25	6.4	0.25	6.4	0.40	10.2	0.18	4.6	9/16	0.53	13.5	0.53	13.5
1/2	3/8	8-8-6 MJM-SSV049049035	1.06	26.9	0.25	6.4	0.25	6.4	0.40	10.2	0.31	7.9	9/16	0.53	13.5	0.53	13.5



	aca Leg Cinon ice															
T Tube	Ordering		Ą	А	.1	E	3	Е	31	E		F Bodv	ı		L	.1
O.D.	Number	in.	mm	in.	mm	in.	mm	in.	mm	in.	mm	Cube	in.	mm	in.	mm
fraction	onal															
1/4	4-4-4 MJM1-SSV .035	0.82	20.8	0.76	19.3	0.25	6.4	0.45	11.4	0.18	4.6	5/16	0.41	10.4	0.61	15.5
1/4	4-4-4 M3JM-SSV .035	1.97	50.0	0.56	14.2	0.83	21.1	0.25	6.4	0.18	4.6	5/16	0.98	24.9	0.41	10.4





Union Cross

T Tube	Ordering		,	В		E		F Body		L
O.D.	Number	in.	mm	in.	mm	in.	mm	Cube	in.	mm
fract	tional									
1/8	2 MKM-SSV .028	0.82	20.8	0.25	6.4	0.07	1.8	5/16	0.41	10.4
1/4	4 MKM-SSV .035	0.82	20.8	0.25	6.4	0.18	4.6	5/16	0.41	10.4
3/8	6 MKM-SSV .035	0.94	23.9	0.25	6.4	0.31	7.9	7/16	0.47	11.9
1/2	8 MKM-SSV .049	1.06	26.9	0.25	6.4	0.40	10.2	9/16	0.53	13.5
6 mm	6M MKM-SSV	0.82	20.8	0.25	6.4	0.16	4.1	5/16	0.41	10.4

Ordering Instructions











Example: If your system requires an electropolished 90° Elbow orbital tube weld fitting connecting from 1/4" O.D. tubing to 1/4" O.D. tubing, .035" wall thickness, you would order the following part:

4-4 - MEM -| | Size Type M

SSV .035 | Material Wall Thickness PE | **Electropolished** 5 μinch Ra PARKER P316V XXXX PE

Size: Tube sizes are designated by the number of sixteenths of an inch. (i.e. 1/4" O.D. tube=4/16"=4) Metric Tube O.D. is designated in millimeters and prefixed by "M". (i.e. 6M-6M MEM-SSV)

Type: Designates shape of component: H=Union, E=90° Elbow, V= 45° Elbow, J=Tee, K=Cross, OJ=Tribow.

Material: 316L VIM/VAR Stainless Steel. High-purity Nickel and Hastelloy C-22® available upon request.

Wall Thickness: Fittings must be specified to match tube wall thicknesses. See page 2 for standard wall thicknesses, other sizes available upon request.

Hastelloy C-22® is a registered trademark of Haynes International, Inc.

How To Order

Parker MiniButtweld™ Components are ordered by ordering number, as listed in this catalog.

Additional Products

Automatic Buttweld













Parker also offers a full line of Automatic Buttweld and Socket Weld (Weld-lok) fittings. See Catalog 4280 for additional information.

See Catalog 4245 VacuSeal[™] for Parker's full line of Gasket Face Seal products.

VacuSeal™



About Parker Hannifin Corporation

Parker Hannifin is a leading global motion-control company dedicated to delivering premier customer service. A Fortune 500 corporation listed on the New York Stock Exchange (PH), our components and systems comprise over 1,400 product lines that control motion in some 1,000 industrial and aerospace markets. Parker is the only manufacturer to offer its customers a choice of hydraulic, pneumatic, and electromechanical motion-control solutions. Our Company has the largest distribution network in its field, with over 7,500 distributors serving nearly 400.000 customers worldwide.

Parker's Charter

To be a leading worldwide manufacturer of components and systems for the builders and users of durable goods. More specifically, we will design, market and manufacture products controlling motion, flow and pressure. We will achieve profitable growth through premier customer service.

Product Information

North American customers seeking product information, the location of a nearby distributor, or repair services will receive prompt attention by calling the Parker Product Information Center at our toll-free number: 1-800-C-PARKER (1-800-272-7537). In Europe, call 00800-C-PARKER-H (00800-2727-5374).

The Aerospace Group is a leader in the development, design, manufacture and servicing of control systems and components for aerospace and related high-technology markets, while achieving growth through premier customer service.





The Climate & Industrial Controls Group designs, manufactures and markets system-control and fluid-handling components and systems to refrigeration, air-conditioning and industrial customers worldwide.

The Fluid Connectors Group designs, manufactures and markets rigid and flexible connectors, and associated products used in pneumatic and fluid systems.





The Seal Group designs, manufactures and distributes industrial and commercial sealing devices and related products by providing superior quality and total customer satisfaction.

The Hydraulics Group designs, produces and markets a full spectrum of hydraulic components and systems to builders and users of industrial and mobile machinery and equipment.





The Filtration Group designs, manufactures and markets quality filtration and clarification products, providing customers with the best value, quality, technical support, and global availability.

The Automation Group is a leading supplier of pneumatic and electromechanical components and systems to automation customers worldwide.





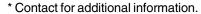
The Instrumentation Group is a global leader in the design, manufacture and distribution of high-quality critical flow components for worldwide process instrumentation, ultra-high-purity, medical and analytical applications.

*Parker Hannifin Corporation

UHP Products Division 1005 A Cleaner Way Huntsville, AL 35805 Phone: (256) 885-3800 Fax: (256) 881-5072 www.parker.com

Parker Hannifin Corporation

UHP Products Division 41 Montgomery Street P.O. Box 906 Belleville, NJ 07109 Phone: (973) 759-0800 Fax: (973) 759-0837 www.parker.com



Catalog 4280-MB, 10M, 06/00

